

Revo Carbon Lid Intake Kit MQB EVO 2.0TSI Low Output

Fitting Difficulty



Contents

Description	
Revo Carbon Airbox Lid	1
Revo Carbon Airbox Lid Intake Hose	1
Revo Machined Turbo Inlet	1
Revo Replacement Panel Filter	1
Revo Machined Turbo Inlet Viton O-Ring	1
M6 x 20mm Bolt	1
M5 Rubber Flat Washer	8
90-110mm Hose Clamp	1
70-90mm Hose Clamp	1

Recommended Tools

Tools	Size
Ratchet	
Sockets	7, 8mm
Torx Bits	T25, T30
Socket Extension	



Before starting, please ensure that the battery is disconnected and you have ensured the engine is cool. Engine temperatures can remain high for a substantial amount of time after use.





Revo Carbon Lid Intake Kit MQB EVO 2.0TSI Low Output

Fitting Difficulty





Installation was performed on a UK-spec. Mk8 GTI. Installation on other vehicles will be similar but may not be exact

Open the bonnet and remove the engine cover



Loosen the clamp on the rear of the intake hose (7mm socket)



Remove the vacuum hose and secondary air injection hose (if equipped) from the airbox. Loosen the (8) airbox lid screws (T25 bit) and remove the airbox lid and intake hose. Remove the stock panel filter as well as the snow filter from the lower airbox -the lower airbox should appear as shown



Loosen the stock turbocharger inlet bolt (T30 bit) and carefully move the inlet side-to-side to remove it from the turbocharger







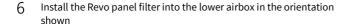
Revo Carbon Lid Intake Kit MQB EVO 2.0TSI Low Output

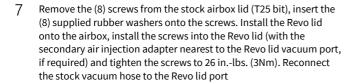
Fitting Difficulty

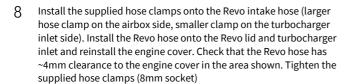


Confirm that the Revo o-ring is installed onto the Revo turbocharger inlet and install the Revo inlet by inserting the bottom edge into the turbocharger first, then pushing in the top of the inlet and twisting into it place. Install the supplied M6 bolt and torque to 9 ft.-lbs. (12Nm) to secure the inlet into place

Note – Do not pinch the Revo inlet o-ring during installation. A light coating of oil on the o-ring may be helpful to make installation easier















9 Start and test drive the vehicle to ensure there are no leaks/part interferences during operation. Your installation is now complete



Revo Carbon Lid Intake Kit MQB EVO 2.0TSI Low Output

Fitting Difficulty



